

INTERNATIONAL JOURNAL OF ENGINEERING SCIENCES & RESEARCH TECHNOLOGY

Efficient Face Recognition through the Fusion Approach Arathy.V^{*1}, Dr.P.Srinivasa Babu²

*1,2 Computer Science & Engineering, Adhiyamaan College of Engineering, Hosur, India

Arathy.padmu@gmail.com

Abstract

Face recognition system should be able to automatically detect a face in images. This involves extraction of its features and then recognizes it, regardless of lighting, ageing, occlusion, expression, illumination and pose. Color local texture method do not easy to recognize the face and if variation in face means do not get proper results. Linear discriminant analysis (LDA) is commonly used technique for data classification and dimensionality reduction. LDA approach overcomes the above problem. The objective of LDA is to perform dimensionality reduction while preserving as much of the class discriminatory information as possible. Linear discriminant analysis is also known as fisher's discriminant analysis and it searches for those vectors in the underlying space that best discriminate among classes.

Keywords: Color face recognition, Color local texture features, Combination, Principal component analysis, linear discriminant analysis.

Introduction

Face recognition is widely used in biometric systems. Face recognition is also useful in human computer interaction, virtual reality, database retrieval, multimedia, computer entertainment, information security e.g. operating system, medical records, online banking., biometric e.g. personal identification - passports, driver licenses, automated identity verification – border controls, law enforcement e.g. video surveillances, investigation, personal security – driver monitoring system, home video surveillance system.

There are different types of approaches -Appearance-based method, Feature-based approach and hybrid approach. In holistic approach the whole face region is taken into account as input data into face detection system. One of the best example of holistic methods are Eigen faces most widely used

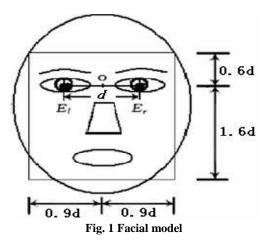
method for face recognition, In this methods local features such as eyes, nose and mouth are first extracted and their locations and local statistics (geometric and/or appearance) are fed into a structural classifier.

A big challenge for feature extraction methods is feature "restoration", this is when the system tries to recover features that are invisible due to large variations, e.g. head pose. There are different extraction methods, the first is generic methods based on edges, lines, and curves, the second is featuretemplate-based methods and the third is structural matching methods that take into consideration geometrical constraints on the features. Hybrid approach uses a combination of both holistic and feature-based approaches.

Principal component analysis (PCA) is one of the most popular holistic approach i.e. appearancebased methods used for dimensionality reduction for compression and face recognition problems. Linear discriminant analysis (LDA) is another powerful dimensionality reduction technique which is also known as fisher's discriminant analysis. It has been used widely in many applications such as face recognition, image retrieval etc..

Preprocessing procedure is very important step for facial expression recognition. The ideal output of processing is to obtain pure facial expression images, which have normalized intensity, uniform size and shape. It also should eliminate the effect of illumination and lighting. The preprocessing procedure of our system performs the following five steps: 1). detecting facial feature points manually including eyes, nose and mouth; 2). rotating to line up the eye coordinates; 3) locating and cropping the face region using a rectangle according to face model [5] as shown in Fig.1.

http://www.ijesrt.com(C)International Journal of Engineering Sciences & Research Technology [1277-1281]



Suppose the distance between two eyes is d, the rectangle will be $2.2d \times 1.8d$; 4). Scaling the image to fixed si ze of 180×200 , locating the center position of the two eyes to a fixed position; 5). Using a histogram equalization method to eliminate illumination effect.

Gabor Feature Extraction

The Gabor filters, whose kernels are similar to the 2D receptive field profiles of the mammalian cortical simple cells, have been considered as a very useful tool in computer vision and image analysis due to its optimal localization properties in both spatial analysis and frequency domain.

Gabor Filters




Fig. 2 The real part of the Gabor filters with five frequencies and eight orientations for $\omega_{\max} = \pi/2$, the row corresponds to different frequency ω_m , the column corresponds to different orientation θ_n

In the spatial domain, a Gabor filter is a complex exponential modulated by a Gaussian function [4]. The Gabor filter can be defined as follows,

 $x'=x\cos\theta + y\sin\theta, y'=-x\sin\theta + y\cos\theta$

where (x, y) is the pixel position in the spatial domain, ω the radial center frequency, θ the orientation of Gabor filter, and σ the standard deviation of the round Gaussian function along the *x*-and *y*-axes.

A. Gabor Feature Representation

The Gabor feature representation of an image I(x, y) is the convolution of the image with the Gabor filter bank $\psi(x, y, \omega_m, \theta_n)$ as given by:

 $Om, n(x,y) = I(x,y) * \psi(x,y,\varpi m, \theta n)$

where * denotes the convolution operator. The magnitude of the convolution outputs of a sample image (the first image in Fig.1) corresponding to the filter bank.

Principal Component Analysis

Principal component analysis (PCA) is a dimensionality reduction technique which is used for compression and face recognition problems. PCA calculates the eigenvectors of the covariance matrix, and projects the original data onto a lower dimensional feature space, which is defined by eigenvectors with large Eigen values. PCA has been used in face representation and recognition where the Eigen vectors calculated are referred to as Eigen faces.

PCA is a useful statistical technique that has found application in fields such as face recognition and image compression, and is a common technique for finding patterns in data of high dimension. It is one of the more successful techniques of face recognition. PCA is to reduce the dimension of the data. No data redundancy is found as components are orthogonal. With help of PCA, complexity of grouping the images can be reduced. The application of PCA is made in criminal investigation, access control for computer, online banking, post office, passport verification, medical records etc.



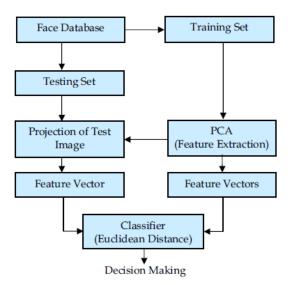


Fig.3. PCA approach for face recognition

Let us consider a set of *N* sample images $\{\mathbf{x}, \mathbf{x}, \dots, \mathbf{x}_{N}\}$ represented by *t*-dimensional Gabor feature vector. The PCA can be used to find a linear transformation mapping the original *t*-dimensional feature space into an *f*-dimensional feature subspace, where normally $f \ll t$. The new feature vector are defined by

$$Y_t = W^T pca X_t (i = 1, 2... N)$$

Where W_{pca} is the linear transformations matrix, *i* is the number of sample images. The columns of W_{pca} are the *f* eigenvectors associated with the *f* largest Eigen values of the scatter matrix S_{T} , which is defined as

$$S_r = \sum (x_t - \mu) (x_t - \mu)^{\mathrm{T}} t = 1$$

Where is the mean image of all samples. The disadvantage of PCA is that it may lose important information for discrimination between different classes.

Linear Discriminant Analysis

LDA is a supervised learning method, which utilizes the category information associated with each sample. The goal of LDA is to maximize the between-class scatter while minimizing the withinclass scatter. Mathematically speaking, the withinclass scatter matrix S_w and between-class scatter matrix S_a are defined as

$$S_{w} = \sum \sum (x_{i}^{j} - \mu^{j}) (x_{i}^{j} - \mu^{j})^{T}$$

$$j = 1 \ i = 1$$

$$S_{b} = \sum_{j=1}^{c} (\mu_{j} - \mu) (\mu_{j} - \mu)^{T}$$

Where x_i is the *i*th sample of class j, μ_j is the mean of class j, μ is the mean image of all classes, c is the number of classes, and N is the number of samples of class j.

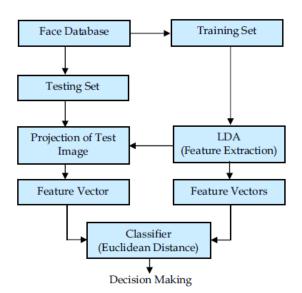


Fig.4. LDA approach for face recognition

RELEVANT WORK

In this section, we present a best face recognition rate for low resolution face images. The proposed modules: color space conversion and partition, feature extraction, combination and classification.

a. Color space conversion and partition

A face image represented in the RGB color space is first translated, rotated, and rescaled to a fixed template, yielding the corresponding aligned face image. Subsequently, the aligned RGB color image is converted into an image represented in another color space.

b. Feature Extraction

Each of the color component images of current color model is then partitioned into local regions. Texture feature extraction is independently and separately performed on each of these local regions. Since texture features are extracted from the *local* face regions obtained from different *color channels*, they are referred to as "color local texture features.

c. Combination and Classification

Since N color local texture features (each obtained from the associated local region and spectral

http://www.ijesrt.com(C)International Journal of Engineering Sciences & Research Technology [1277-1281] channel) are available, to combine them to reach the final classification.

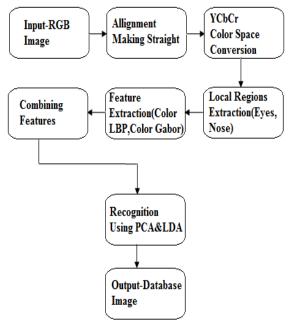


Fig.5. System block diagram of color FR framework based on color local texture features.

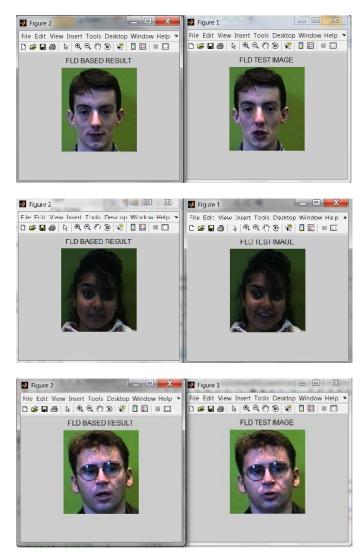
System Performance

The performances of the proposed systems are measured by varying the number of faces of each subject in the training and test faces. Table 1 shows the performances of the proposed PCA and LDA based on the Euclidean Distance classifier. The recognition performances increase due to the increase in face images in the training set. This is obvious, because more sample images can characterize the classes of the subjects better in the face space.

Table 1: Performance of PC	CA and LDA
----------------------------	------------

Training Images	Testing Images	PCA	PCA+LDA
2	8	74	80
3	7	76	82
4	6	78	88
5	5	79	88
6	4	89	95
7	3	93	96
8	2	95	97

Results



Conclusion

The existing Face Recognition approaches shows that the FR approach using color local texture features achieves better FR performance than the FR approach relying only on color or texture information. The color local texture features are highly effective for low-resolution images and are robust against severe variation in illumination (caused by the interruption of background colored light and cast shadow), as compared with conventional grayscale texture features. The two effective color local texture features, i.e., color local Gabor wavelets (CLGWs) and color LBP (CLBP), both of which are able to encode the discriminative features derived through linear discriminant analysis for improving FR performance. The FR approaches using color local texture features impressively yield better recognition rates than FR approaches using

http://www.ijesrt.com(C)International Journal of Engineering Sciences & Research Technology

[1277-1281]

only color or texture information when compared with those obtained using other recent advanced color FR methods.

References

- [1] Jae Young Choi, Yong Man Ro and Konstantinos N. Plataniotis," Color Local Texture Features for Color Face Recognition" IEEE Trans. Image Process., Vol. 21, NO. 3, March 2012.
- [2] T. Ahonen, A. Hadid, "Face description with local binary pattern: Application to face recognition," IEEE Trans. Pattern Anal. Mach. Intell., vol. 28, no. 12, Dec. 2006.
- [3] J. Y. Choi, Y. M. Ro "Boosting color feature selection for color face recognition," IEEE Trans. Image Process., vol. 20, no. 5, May 2011.
- [4] A. Drimbarean and P. F. Whelan, "Experiments in colour texture analysis," Pattern Recognit. Lett., vol. 22, no. 10, Aug. 2008.
- [5] Jie Zou, Qiang Ji, Senior Member " A Comparative Study of Local Matching Approach for Face Recognition" IEEE Trans. Image Process, Vol. 16, No. 10, Oct 2007.
- [6] Z. Liu and C. Liu, "Fusion of color, local spatial and global frequency information for face recognition," Pattern Recognit., vol. 43, no. 8, Aug. 2010.
- [7] S. Mukherjee, Z. Chen "A secure face recognition system for mobile-devices without the need of decryption," in Proc. Workshop SKM, Dec 2008.
- [8] P. J. Phillips, H. Moon, S. A. Rizvi, "The FERET evaluation methodology for face recognition algorithms," IEEE Trans. Pattern Anal. Mach. Intell., vol. 22, no. 10, Oct. 2009.
- [9] T. Sim, S. Baker, and M. Bsat, "The CMU pose, illumination, and expression database," IEEE Trans. Pattern Anal. Mach. Intell., vol. 25, no. 12, Dec. 2009.
- [10]L. Torres, J.Y. Reutter and L. Lorente"The importance of the color information in face recognition" IEEE ICIP, Image Process., vol. 18, no. 8, Oct 2005.
- [11]M. A. Turk and A. P. Pentland, "Eigen faces for recognition," Journal of Cognitive Neuroscience, vol. 3, no. 1, Nov 2010.
- [12]S. Xie, S. Shan, X. Chen, and J. Chen, "Fusing local patterns of Gabor magnitude and phase for face recognition," IEEE Trans. Image Process., vol. 19, no. 5, May 2010.
- [13]J. Yang, C. Liu, and L. Zhang, "Color space normalization: Enhancing the discriminating power of color spaces for face recognition," Pattern Recognit., vol. 35, no.1, Aug 2007.

ISSN: 2277-9655

[14]Yu Su, Shiguang Shan, Xilin Chen and Wen Gao "Hierarchical ensemble of global and local classifiers for face recognition" IEEE Trans. Image Process., vol. 18, no. 8, Aug. 2009.